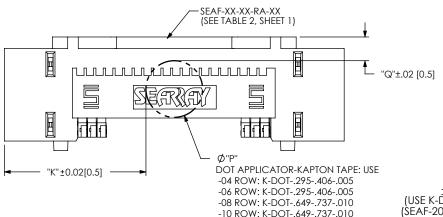


## REVISION AA

ΙL		TABLE 5															
ROWS		"L"	"P" φ	"K" NO -GP OPTION			"K" WITH -GP OPTION				"K" WITH -LP OPTION				"Q"		
П				20 POS	30 POS	40 POS	50 POS	20 POS	30 POS	40 POS	50 POS	20 POS	30 POS	40 POS	50 POS		
	-04	.276 [7.01]	.295 [7.49]	.538 [13.65]	.788 [20.00]	1.038 [26.35]	1.288 [32.70]	.738 [18.73]	.988 [25.08]	1.238 [31.43]	1.488 [37.78]	N/A	N/A	N/A	N/A	. 124 [3.	. 15]
	-06	.376 [9.55]	.295 [7.49]	.538 [13.65]	.788 [20.00]	1.040 [26.40]	1.288 [32.70]	.738 [18.73]	.988 [25.08]	1.238 [31.43]	1.488 [37.78]	.803 [20.38]	1.053 [26.73]	1.303 [33.08]	1.553 [39.43]	.124 [3.	. 15]
	-08	.483 [12.27	.649 [16.48]	.361 [9.16]	.611 [15.51]	.861 [21.86]	1.111 [28.21]	.561 [14.24]	.811 [20.59]	1.061 [26.94]	1.311 [33.29]	.626 [15.89]	.876 [22.24]	1.126 [28.59]	1.376 [34.94]	.030 [0.	.76]
	-10	.583 [14.81	.649 [16.48]	.361 [9.16]	.611 [15.51]	.861 [21.86]	1.111 [28.21]	.561 [14.24]	.811 [20.59]	1.061 [26.94]	1.311 [33.29]	N/A	N/A	N/A	N/A	.030 [0.	.76]



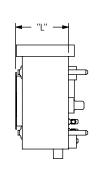


FIG 8 -K <u>OPTION</u> (USE K-DOT-.XXX-.XXX) (SEAF-20-01-X-04-X-RA-GP-K)

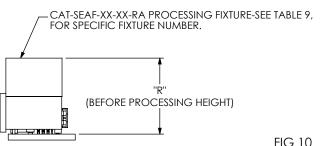


TABLE 7

TABLE 8

"BACKSTRAP"

SEAX-RA-BS-20-01 SEAX-RA-BS-30-01

SEAX-RA-BS-40-01 SEAX-RA-BS-50-01

No. OF

**POSITIONS** -20

> -30 -40

> -50

FIG 10 SEAF-RA PROCESSING FIXTURE (USE CAT-SEAF-XX-XX-RA FIXTURE)

(SEE TABLE 8)
△ AFTER APPLYING BACKSTRAP -

HEAT STACK IN THIS AREA TO MAKE PERMANENT

FIG 11
HEAT STAKING BACKSTRAF

ROW	"R"				
-08	.892 [22.66]				
-10	.992 [25.20]				

FIG 8, DIMENSION "R" INDICATES CONNECTOR/FIXTURE HEIGHT ON PCB. TO GUARANTEE ENOUGH REFLOW OVEN WORKING SPACE, DIMENSION "R", PCB THICKNESS, AND THE HEIGHT OF THE COMPONENTS ON THE OPPOSITE SIDE OF THE BOARD NEED TO BE CONSIDERED.

TABLE 9							
AY <sup>™</sup> FIXTURE TOOLS							
POSITIONS	ROW						
20	-08 AND -10						
30	-08 AND -10						
40	-08 AND -10						
50	-08 AND -10						
	POSITIONS 20 30 40						

PROPRIETARY NOTE THIS DOCUMENT CONTAINS CONFIDENTIAL AND PROPRIETARY INFORMATION AND ALL DESIGN. MANUFACTURING, REPRODUCTION, USE, PATENT RIGHTS AND SALES RIGHTS ARE EXPRESSLY RESERVED BY SAMTEC. INC. THIS DOCUMENT SHALL NOT BE DISCLOSED, IN WHOLE OR PART. TO ANY LINAUTHORIZED PERSON OR ENTITY NOR REPRODUCED, TRANSFERRED OR INCORPORATED IN ANY
OTHER PROJECT IN ANY MANNER WITHOUT THE EXPRESS WRITTEN CONSENT OF SAMTEC, INC.

520 PARK EAST BLVD, NEW ALBANY, IN 47150 PHONE: 812-944-6733 FAX: 812-948-5047 e-Mail info@SAMTEC.com code 55322

DO NOT SCALE DRAWING

SHEET SCALE: 2:1

DESCRIPTION

SEAF-RA ASSEMBLY

SEAF-XX-XX-X-XX-RA-XX-TR BY: C. PIERCE 12/15/2007 | SHEET 5 OF 5